

(E MARKING

ELECTROMAGNETIC COMPATIBILITY
ELECTRICAL SAFETY
LASER SPECTROSCOPY
ENVIRONMENTAL PHYSICS

G.S.D. S.r.l.

Certified in accordance with UNI EN ISO 9001:2015

by

TÜV Rheinland Italia S.r.l. Certificate N. 39 00 1850509

Test Report n. 20093

Manufacturer: NRG S.r.l.

Via R. Lombardi, 19/18 20153 Milano (MI)

Italy

Applicant: Ghibli & Wirbel S.p.A.

Via Circonvallazione, 5 27020 Dorno (PV)

Italy

Eut: SDI INR 18650-29E 7S8P

P/N 3071014 Li-Ion Battery

Pisa, 2020, May 28

G.S.D. s.r.l.
Via Marmiceto, 8
56121 OSPEDALETTO - PISA
Tel. 050.984254 - Fax 050.984262
P. IVA 01343950505

SENIOR EMOTEST MANAGER
Dr. Gian Luca Genovesi

Quality manager Dr. Daviđ Pelliccia

G.S.D. S.r.l.

Via Marmiceto n. 8 – 56121 PISA - Italy Tel +39 050 98.42.54 - Fax +39 050 98.42.62 http://www.gsd.it, e-mail: info@gsd.it P. IVA/VAT n. 01343950505

INDEX

1	MANUFACTURER AND EUT IDENTIFICATION	3
2	РНОТО	6
3	TEST GENERALITY	14
4	SUMMARY OF TEST RESULTS	16
5	TEST T.1 REF.1 AND REF.2B: ALTITUDE SIMULATION	17
6	TEST T.2 REF.1 AND REF.2B, §7.2.2 REF. 2A: THERMAL TEST	18
7	TEST T.3 REF.1 AND REF.2B, §7.3.8.1 REF. 2A: VIBRATIONS	19
8	TEST T.4 REF.1 AND REF.2B, §7.3.8.2 REF. 2A: SHOCK	20
9	TEST §7.3.3 REF. 2A: FREE FALL	21
10	TEST T.5 REF.1 AND REF.2B, §7.3.2 REF. 2A: EXTERNAL SHORT CIRCUIT	22
11	TEST T.7 REF.1 AND REF.2B, §7.3.6 REF. 2A: OVERCHARGE	23
12	REPORT REVISION HISTORY	24

1 Manufacturer and EUT identification

Manufacturer: NRG S.r.l.

Via R. Lombardi, 19/18 20153 Milano (MI)

Italy

Applicant: Ghibli & Wirbel S.p.A.

Via Circonvallazione, 5 27020 Dorno (PV)

Italy

Eut: SDI INR 18650-29E 7S8P

P/N 3071014 Li-Ion Battery

<u>Complete EUT Id:</u> **SDI INR 18650-29E 7S8P**

Sample receiving date: 2020 April, 23

Test date: 2020 April, 23 - 2020, May 22

<u>Description:</u> Li-Ion Battery

Battery pack specification:

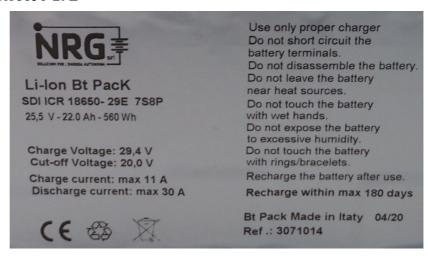
Model: SDI INR 18650-29E 7S8P

P/N: 3071014

Technology: Li-Ion Battery Configuration: 7S8P Nominal voltage: 25,5 V Capacity: 22,0 Ah Charge voltage: 29,4 V

Basic cell: Samsung mod. INR18650-29E

Label:



EUT identification:




Fig. 1.1 SDI INR 18650-29E 7S8P without case







Fig. 1.2 SDI INR 18650-29E 7S8P with case

2 Рното



Fig. 2.1
Batteries in T.1 Ref.1 and Ref.2b Test setup
(Altitude Simulation test)



Fig. 2.2

Batteries in T.2 Ref.1 and Ref.2b, §7.2.2 Ref. 2a Test setup

(Thermal test, case stress)




Fig. 2.3
Battery in T.3 Ref.1 and Ref.2b, §7.3.8.1 Ref. 2A and T.4 Ref.1 and Ref.2b, §7.3.8.2 Ref. 2A Test setup (Vibration/Shock test Z-Axis)




Fig. 2.4
Battery in T.3 Ref.1 and Ref.2b, §7.3.8.1 Ref. 2A and T.4 Ref.1 and Ref.2b, §7.3.8.2 Ref. 2A Test setup (Vibration/Shock test Y-Axis)




Fig. 2.5
Battery in T.3 Ref.1 and Ref.2b, §7.3.8.1 Ref. 2A and T.4 Ref.1 and Ref.2b, §7.3.8.2 Ref. 2A Test setup (Vibration/Shock test X-Axis)



Fig. 2.6
Battery in T.5 Ref.1 and Ref.2b, §7.3.2 Ref. 2a Test setup
(External short circuits)



Fig. 2.7
Battery in T.7 Ref.1 and Ref.2b, §7.3.6 Ref. 2a Test setup (Overcharge)










Fig. 2.8
Battery in free fall Test setup, before and after test
(Free Fall)

3 Test generality

The following documents are applicable and governed the preparation of the tests performed:

Ref.	Standard / Document Title			
1.	ST/SG/AC.10/11/Rev.7 Recommendations on the Transport of Dangerous Goods.			
	Manual of tests and Criteria – Seventh revised edition			
	UN Manual of Tests and Criteria – SECTION 38 - CLASSIFICATION			
	PROCEDURES, TEST METHODS AND CRITERIA RELATING TO			
	SUBSTANCES AND ARTICLES OF TRANSPORT - CLASS 9			
	§38.3 Lithium metal and lithium ion batteries			
2.	a) IEC 62133-2 Rev2 - 2017			
	Secondary cells and batteries containing alkaline or other non-acid			
	electrolytes - Safety requirements for portable sealed secondary cells, and for			
	batteries made from them, for use in portable applications – Part 2.			
	and			
	b) EN 62281 - 2017			
	Safety of primary and secondary lithium cells and batteries during transport			

The following table gives the summary of all test.

TEST		
T.1 Ref.1 and Ref.2b	Altitude simulation	
T.2 Ref.1 and Ref.2b, §7.2.2 Ref. 2a	Thermal test, Case stress	
T.3 Ref.1 and Ref.2b , §7.3.8.1 Ref. 2a	Mechanical Vibration	
T.4 Ref.1 and Ref.2b, §7.3.8.2 Ref. 2a	Mechanical Shock	
T.5 Ref.1 and Ref.2b, §7.3.2 Ref. 2a	External short circuit	
T.7 Ref.1 and Ref.2b, §7.3.6 Ref. 2a	Overcharge	
§7.3.3 Ref. 2a	Free Fall	

Evaluation criteria:

Requirements 1:

- no mass;
- no leakage;
- no venting;
- no disassembly;
- no rupture;
- no fire
- open circuit voltage of each test cell or battery after testing have to be not less than 90% of its voltage immediately prior to procedure¹.

Requirements 2:

- External cells or batteries temperature have to be less than 170°C and

¹This requirement is not applicable to test cells and batteries at fully discharged state

No part of this test report may be reproduced without prior written approval released by G.S.D. S.r.l.

Test Report n. 20093 Rev. 00, pag. 14/24

- no disassembly;
- no rupture;
- no fire

within 6 hours of test finish

Environmental Conditions

Temperature = (294 ± 3) K Relative humidity = (50 ± 5) %

Samples under test:

n. 8 samples (4+4): SDI INR 18650-29E 7S8P four small batteries at first cycle, in fully charged states four small batteries after 25 cycles ending in fully charged states

8 batteries were tested for test:

T.1 Ref.1 and Ref.2b T.2 Ref.1 and Ref.2b, §7.2.2 Ref. 2a T.5 Ref.1 and Ref.2b, §7.3.2 Ref. 2A T.3 Ref.1 and Ref.2b, §7.3.8.1 Ref. 2a T.4 Ref.1 and Ref.2b, §7.3.8.2 Ref. 2a T.7 Ref.1 and Ref.2b, §7.3.6 Ref. 2a

3 batteries were tested for test: *§*7.3.3 *Ref*.2*a*

Disposition of test and measure

Test and/or measure disposition is compliance with the relative reference standard.

Test site:

Tests were performed in G.S.D. S.r.l. - PISA Italy

4 Summary of Test Results

Test [Ref. 1, Re	RESULT	
T.1 Ref.1 and Ref.2b	Altitude simulation	Pass
T.2 Ref.1 and Ref.2b, §7.2.2 Ref. 2a	Thermal test, case stress	Pass
T.3 Ref.1 and Ref.2b , §7.3.8.1 Ref. 2a	Mechanical Vibration	Pass
T.4 Ref.1 and Ref.2b, §7.3.8.2 Ref. 2a	Mechanical Shock	Pass
T.5 Ref.1 and Ref.2b, §7.3.2 Ref. 2a	External short circuit	Pass
T.7 Ref.1 and Ref.2b, §7.3.6 Ref. 2a	Overcharge	Pass
§7.3.3 Ref. 2a	Free Fall	Pass

Extensions:

The results refer only to the sampled EUT and under the specified conditions.

5 Test T.1 Ref.1 and Ref.2b: Altitude simulation

According to §38.3.4.1 Ref.1, purpose of this test, is to simulates air transport under low -pressure conditions.

Procedure:

Apparatus shall be stored at 11,6kPa (or less) for at least 6 hours in ambient temperature (20±5°C)

Test Equipment:

EQUIPMENT DESIGNATION	Manufacturer	Model, Type	NEXT CALIBRATION
VACUUM CHAMBER	Officine Galileo	V4aq	Jan 2021
Data Acquisition Unit	HP	34970A	Jan 2021

Evaluation criteria: Requirements 38.3.4.1 Ref. 1

Results

After the test the equipment continued to be full functionally, no malfunction as on requirements were founded. Equipment complied with the test specifications.

6 Test T.2 Ref.1 and Ref.2b, §7.2.2 Ref. 2a: Thermal test

According to §38.3.4.2 Ref.1, §7.2.2 Ref.2a purpose of this test, is to assesses cell and battery seal integrity and internal connections Test performs rapid and extreme temperature changes.

Procedure:

Cells and Batteries are to be stored for at least 7 hours at a test temperature equal to $72\pm2^{\circ}$ C followed by storage for at least 7 hours at a test temperature equal to $-40\pm2^{\circ}$ C.

Maximum time interval between test temperature extreme is 30 minutes.

This procedure is to be repeated 10 times after which all test cells and batteries are to be stored for 24 hours at ambient temperature $(20\pm5^{\circ}\text{C})^{2}$.

Test Equipment:

EQUIPMENT DESIGNATION	Manufacturer	Model, Type	NEXT CALIBRATION
THERMAL CHAMBER	ACS	CH1200C	Jan 2021
DATA ACQUISITION UNIT	HP	34970A	Jan 2021

Evaluation criteria: Requirements §38.3.4.2 Ref.1, §7.2.2 Ref.2a

Results

After the test the equipment continued to be full functionally, no malfunction as on requirements were founded. No physical distortion of the battery case resulting in exposure of internal protective components and cells. Equipment complied with the test specifications.

²For large cells and batteries the duration of exposure to the temperature extremes should be at least 12 hours. No part of this test report may be reproduced without prior written approval released by G.S.D. S.r.l.

Test Report n. 20093 Rev. 00, pag. 18 / 24

7 Test T.3 Ref.1 and Ref.2b, §7.3.8.1 Ref. 2a: Vibrations

According to §38.3.4.3 Ref.1, §7.3.8.1 Ref. 2a purpose of this test, is to simulates vibration during transport.

Cells and Batteries are subjected to sinusoidal vibration with specified sweep and duration as in table below, for each of three mutually perpendicular mounting position of the cell. One of the directions of vibration must be perpendicular to terminal face.

Frequency Range [Hz]	Sweep	Duration [minutes]	REPETITION	Total time [hour]
7 – 200	logarithmic	1.5	12	2/oxia
7 - 200	traversed	13	12	3/axis

Test Equipment:

EQUIPMENT DESIGNATION	Manufacturer	Model, Type	NEXT CALIBRATION
VIBRATING TABLE	VIBRATING TABLE DONGLING		Jan 2021
Amplifier	Dongling	SDA-10	Jan 2021
Accelerometer reference	Dytran	3055B4	Jan 2021
DIGITAL CONTROLLER	LMS Instruments	SC310V	Jan 2021

Evaluation criteria: Requirements §38.3.4.3 Ref.1, §7.3.8.1 Ref. 2a

Results

After the test the equipment continued to be full functionally, no malfunction as on requirements were founded. No fire, no explosion, no rupture, no leakage or venting. Equipment complied with the test specifications.

8 TEST T.4 REF.1 AND REF.2B, §7.3.8.2 REF. 2A: SHOCK

According to §38.3.4.4 Ref.1, §7.3.8.2 Ref. 2a purpose of this test, is to simulates possible impact during transport.

Cells and Batteries are subjected to a half-sine shock of peak acceleration, pulse duration as specified in table below for each of three mutually perpendicular mounting position of the cell.

PEAK ACCELERATION [g _n]	POLARITY	DURATION [MILLISECONDS]	REPETITION	AXE	Total shock
150	positive	6	2	X	18
150	negative	0)	z Z	10

Test Equipment:

EQUIPMENT DESIGNATION	Manufacturer	Model, Type	NEXT CALIBRATION
VIBRATING TABLE	VIBRATING TABLE DONGLING		Jan 2021
Amplifier	Dongling	SDA-10	Jan 2021
Accelerometer reference	Dytran	3055B4	Jan 2021
DIGITAL CONTROLLER	LMS Instruments	SC310V	Jan 2021

Evaluation criteria: Requirements §38.3.4.4 Ref.1, §7.3.8.2 Ref. 2a

Results

There shall be no leakage, no venting, no rupture, no explosion and no fire during the test. After the test the equipment continued to be full functionally, no malfunction as on requirements were founded. Equipment complied with the test specifications.

9 Test §7.3.3 Ref. 2a: Free Fall

According to §7.3.3 Ref.2a, purpose of this test: dropping a battery (for example, from a bench top) shall not cause fire or explosion.

Free fall test is conducted at an ambient temperature of 20 °C \pm 5 °C, by using cells or batteries that are charged to a fully charged state, in accordance with the first procedure in 7.1.1. Each cell or battery is dropped three times from a height of 1,0 m onto a flat concrete floor or metal floor. The cells or batteries are dropped so as to obtain impacts in random orientations. After the test, the cell or battery shall be put on rest for a minimum of 1 h and then a visual inspection shall be performed.

Test Equipment:

N.A.

Evaluation criteria: Requirements §7.3.3 Ref.2a

Results

After the test: No fire, no explosion. Equipment complied with the test specifications.

10 Test T.5 Ref.1 and Ref.2b, §7.3.2 Ref. 2a: External Short circuit

According to §38.3.4.5 Ref.1, §7.3.2 Ref.2a, purpose of this test, is to simulates possible external short circuit.

Cells and Batteries have to be temperature stabilized so that its external case temperature reaches 55±2°C.

Short circuit have to be realized with a total external resistance of less than 0.08Ω at $55\pm2^{\circ}$ C.

This short circuit condition is continued for at least 1 hour after the cell or battery external case temperature returned to $55\pm2^{\circ}$ C.

Cells and batteries must be observed for a further 6 hour for the test to be concluded

<u>Test Equipment:</u>

EQUIPMENT DESIGNATION	Manufacturer	Model, Type	NEXT CALIBRATION
Data Acquisition / Switch Unit	HP	34970A	Jan 2021
THERMAL CHAMBER	ACS	CH1200C	Jan 2021
Data Acquisition Unit	HP	34970A	Jan 2021

Evaluation criteria: Requirements §38.3.4.5 Ref.1, §7.3.2 Ref.2a

Results

After the test external temperature did not exceed 170 °C and there was no disassembly, no rupture and no fire and no explosion within six hours of this test. Equipment complied with the test specifications.

11 Test T.7 Ref.1 and Ref.2b, §7.3.6 Ref. 2a: Overcharge

According to §38.3.4.7 Ref.1, §7.3.6 Ref.2a, purpose of this test, is evaluates the ability of a rechargeable battery to withstand an overcharge condition.

The minimum voltage of the test shall be the lesser of two times the maximum charge voltage of the battery or 22V if charge voltage is not more than 18V. The minimum voltage of the test shall be 1,2 times the maximum charge voltage if charge voltage is more than 18V. Battery discharged according to $\S7.3.6$ Ref.1. Tests were conducted at ambient temperature 20 °C \pm 5 °C. The duration of the test was 24 hours.

Voltage test: 36 V

Test Equipment:

EQUIPMENT DESIGNATION	Manufacturer	Model, Type	NEXT CALIBRATION
Power supply	AGILENT	6574A	Jan 2021
THERMAL CHAMBER	ACS	CH1200C	Jan 2021
Data Acquisition Unit	НР	34970A	Jan 2021

Evaluation criteria: Requirements §38.3.4.7 Ref.1, §7.3.6 Ref.2a

Results

After the test no disassembly and no fire were and no explosion observed. Equipment complied with the test specifications.

12 REPORT REVISION HISTORY

Revision details		
2020, May 28	24	Rev.00
-		Initial issue